

# The Betting System Truths Weekly Members Newsletter

Dates Inclusive 28<sup>th</sup> June to 4<sup>th</sup> July 2011

**Edition 59** 

Edited by Rich

## **CONTENTS**

Introduction	Page 2
New Reviews –	
Winning Formula Exposed	Page 3
Final Reviews –	
The Racing Tipsters	Page 5
<b>Laying Spring Profits</b>	Page 7
Lay Hounds	Page 9
Message from Admin, Gordon	Page 13
Current Reviews	Page 14
<u>League Table</u>	Page 21
Profitability Graph	Page 22
Bloggers Corner	Page 23
Next Week	Page 23

## INTRODUCTION

Hi Folks,

I've started incorporating the best of the LayTheOdds reviews into our newsletter. So from now on, the BST newsletter will include even more product reviews! In the Current Reviews section of this newsletter, the LayTheOdds reviews are in violet to help differentiate them

The results, league table and profitability graph include Tuesday evening reports, making the newsletter as up to date as possible when you receive the newsletter on the Wednesday morning.

Turf Wars has got back to winning ways! You can get your FREE 5-day trial of it here....

Bonus Bagging, from LayTheOdds has shown great profit in the three weeks of the review.

We'd like to hear from you, please contact me by e-mail via the Bloggers Corner at rich@bettingsystemtruths.com

## **New Reviews**

Return to Contents/Index of this newsletter



# Winning Formula Exposed – Introduction

3rd July 2011



#### **Inspector Aris - Introduces Winning Formula Exposed**

1st July 2011

Hi bloggers!

This is Inspector Aris and I will be reviewing a horse racing system by Manish Michael and Steve Davidson, called **Winning Formula Exposed**. Many people like me when it comes to horse racing systems they don't like going through forms, ratings and long lists of stats and they prefer simple rules to follow so before we start I think it is better for you to know that what we have here is a system based on simple rules and not stats analysis.

Winning Formula Exposed is a 33 page pdf where everything looks so clear about the strategy and rules involved in this system. Only 2 pages describes the strategy and the rules and all the other pages are examples of races we bet and races we don't bet so to understand the rules better. Also there are some video tutorials that make everything look simple enough to understand.

There is no in play betting and it takes less than a minute to find our selections at specific period before the race starts. Once we bet on our selections we just move on to the next race. We bet on the same selection in both Win and Place markets and that is something that I like a lot because when it comes to losing streaks there is a big possibility to save money by success in Place markets. Also when we have winning streaks the profits gets bigger.

The selection rules for Winning Formula Exposed are simple enough and without the need of any other stats sites you can check everything from <a href="Betfair">Betfair</a>'s coupon page or other bookmaker. Even newbies that dont have a clue about horse racing can follow this system and the rules described. It is not so easy to implement this strategy in a betting bot for auto betting but because you have to wait for the exact time before the race starts to find the correct selection you will have to stay in front of the pc screen all day long and this is something "painful". The authors use 1pt flat level stakes in the results they publish on the <a href="Winning Formula Exposed">Winning Formula Exposed</a> website and this is what we are going to use with a starting bank of 100pts in our review.

For £69.95 this system is promising that you can have a second income on a regular basis. This is not a get rich quick scheme and the results of the last 7 months that are published are a proof of this but here we are going to start a 56 days testing on this to see if it is really working!

[Click here to see Winning Formula Exposed]

[Click here to see Winning Formula Exposed review pages]

Cheers,

Inspector Aris

Return to Contents/Index of this newsletter



## **Final Reviews**





## The Racing Tipsters -**Final Review**

#### 4th July 2011



#### Hi Bloggers

So we have now reached Day 56 of this review of The Racing Tipsters and as mentioned previously I have had to give it a FAIL as it finished 16.5 points down for the review period or left us with \$835 from a \$1000 starting bank having \$10 flat bets. However, there were some individual tipsters that performed well throughout the course of the review so it may be worth investigating whether they are able to be followed individually going forward.

Tipster	Runners	Winners	Result	\$
Diamond RacingDiamond Tips	146	08	-1-22	-10-220
Henry Rix	1	1	1.2	12
Horse King	6	1	5	50
Insider tips	20	1	-7.9	-79
Marvellous Marv	82	8	-49	-490
Outside Chance	10	2	23	230

Paul Emmott	11	2	-1	-10
Phil Whitman	49	8	19.5	195
Racing Winners	24	3	-10.5	-105
Top Racing Tips	80	23	27.2	272
Value Bets	20	2	-1	-10

Finished the review with a flourish, up 14.5 points for the 5 days or \$145.

Top Racing Tips was the best performing of the tipsters over the trial of *The Racing Tipsters* with just over 27 points of profit or \$272. Outside Chance was second best with 23 points or \$230 profit, qualified by the fact that all of their bets were 2 points so the results are probably magnified slightly. Phil Whitman was a rock throughout the whole trial period and probably the one I'd be most inclined to follow going forward though Top Racing Tips gave out consistent winners but a lot of them 2/1 or shorter.

Marvellous Marv was by far the weakest tipster with a loss of 49 points or \$490 over the trial period.

So again that is the end of the 56 day trial and I am going to have to fail The Racing Tipsters service overall with it being down 16.5 points or \$165 for the review period.

Regards

Inspector Steve

[Click here to see The Racing Tipsters.....]

Return to Contents/Index of this newsletter



## **Laying Spring Profits -Final Review Summary**



**Sergeant Tony-Reviews Laying Spring Profits** 30<sup>th</sup> June 2011 FAILED

Hi Bloggers,

Today is 31st May and the final day of the three months for this system review.

You will no doubt be familiar with Chris Castell and his Laying Winter Profits, Laying Summer Profits and Laying Autumn Profits systems. In a somewhat unsurprising move, Chris rounded off the whole offering by announcing the launch of *Laying Spring Profits*!

Laying Spring Profits runs from 1 March to 31 May and therefore completes the whole twelve month cycle. In March, Laying Spring Profits concentrates on UK National Hunt racing, whilst in April and May Laying Spring Profits concentrates on UK Flat racing. For all three months, the lay odds must lie between 1.75 and 6.30 on Betfair and Chris recommends only putting your lays on a few minutes before the off, to ensure that you can get within this price range. Laying Spring Profits will select horses to lay regardless of their price, so it is quite usual to receive lots of selections for the day that do not end up as qualifying selections because their price is above or below this recommended price range. To keep things simple, Chris uses the **Betfair** SP when calculating his results, but users of Laying Spring Profits may well obviously get better or worse prices dependent upon the time at which they place their bets.

#### [Click here to see Laying Spring Profits.....]

There were 92 days in the review period from1st March to 31st May. Of those 92 days, there were 15 days with no qualifying selections and 77

days with qualifying selections. We had a total of 350 selections of which 257 won money for us (i.e. they lost their races) and 93 lost money for us (i.e. they won their races). That gives us an effective strike rate of 73% (equals 257/350).

Throughout the review we staked £100 on each qualifying selection so that £100 equals 1 point at level stakes. After the three months of our review period we recorded a loss of -£1,748 which equates to -17.48 points at level stakes. This is not what the title of the system implies should have happened!

At the end of the first month, March, we were £805 in profit (8.05 points) and at the end of the second month (April) we were still £677 in profit (6.77 points). It all went Pete Tong in May, where we lost a bundle, to put it mildly. Chris said that he had never experienced such a bad month of losses before, but the facts are the facts, as far as our review goes.

The longest consecutive winning run was 20 (we had runs of 15, 12, 11 and 10 on occasions). Believe it or not, our longest consecutive losing run was only 4 – and this only happened twice! The 'problem' with this system is that the upper odds limit is set quite high in my opinion (at 6.30) so you don't need too many lays to go wrong at that price before you start losing large amounts. If a lay wins the race at 6.30 then you obviously need another 5.3 selections to lose their races to break even again. That said, the system was in profit for the first two months of the review, so it may well be that we were just unlucky in May – only time and next year will tell.

The basic system (an easy to understand manual, together with some really comprehensive videos showing you how to use Laying Spring Profits) costs £97 and you have the option to receive the selections by email every day for £198 or £75 per month. On that basis, we would need to have made £97 profit to break even on the manual or £295 to break even on the email selections option. Obviously, as we did not make any profit, these break even figures are somewhat redundant. We cannot calculate a return on liability as we did not make a return!

The manual was very easy to understand and the videos left no doubts as to how to use the system, so full marks to Chris for that side of the deal. The emails were always prompt and reliable, the website results were regularly updated and Chris was quick and helpful in his responses to emails and phone calls with my questions. All in all, Chris offers superb support for all of his systems and is extremely approachable and quick to respond to questions (this is the third of his systems that I have reviewed). He gets full marks for all these areas, which is a shame, as the system was unable to make us any money!

Chris is very keen to point out that he regards all four of his systems as being part of a whole 'package' which punters can use to bet all year around. If one of the 'seasons' does wobble a little, it should be recouped by the next 'seasonal' system. This is an interesting approach. There are

many systems out there that only look at All Weather racing, or only look at Flat or NH racing, so there is a lot of merit in his approach of using a month by month set of rules and criteria to allow for different conditions etc.

Despite all of the plus points, with a loss of this size there is no other result but Failed.

[Click here to see Laying Spring Profits....]

I am reviewing Laying Summer Profits next, so let's hope that it fares a little better!

Kind regards

Sgt Tony

Return to Contents/Index of this newsletter



## Lay Hounds -Final Review

5th July 2011



**Review Manager David-Reviews Lay Hounds** 

Hi Bloggers

Apologise for the lateness of the Final Review but I have been monitoring the results of the *Lay Hounds* service since the actual review ended to see if there was any improvement but from 21st June to 2nd July inclusive there was 20 selections of which 15 were winning lays this is a 75% strike rate which is actually less than what I achieved on the review, this would have added an additional loss of 8.97 points if I had carried on.



#### So what is Lay Hounds?

Well it's an e-mail service that provides on average two greyhounds to lay per day Monday to Sunday but Sundays were always no selections.

The Lay Hounds service advised laying no higher than 8/1 but this is the bookies price not <u>Betfair</u> odds. The major problem with laying greyhounds is that you do not have <u>Betfair</u> SP you can check, so prices can be haphazard. The actual percentage difference between the <u>Betfair</u> lay and the bookies win price is even greater than the horses and throw in liquidity issues as greyhounds are a very much a poor cousin when you compare the amount of money staked on a horse race it is not an easy business laying greyhounds..

The best I could do was to follow the live betting on <u>Betfair</u> and get the best lay price available in the last minute before the race was due to start, due to time difference I could not cover all the races but I got prices in over 80 % of them so I was able to work out an average lay odds in relation to the industry price. Now I said at the start that I would be working to no more than 11.00 on the lay market if I show the you the prices of some of the selections below I think you will see why:

			ISP	<b>Betfair</b>
15/05/2011Romford	21:04	<b>Lambstown Brett</b>	9.00	25.00
21/04/2011Belle Vue	20:25	Swift Pixy	6.00	42.00
09/05/2011Romford	19:26	Jaytee Hawk	6.00	12.50
26/05/2011Romford	16:08	Laurens Lilly	7.00	15.50
02/06/2011Sheffield	11:57	<b>Dualla Caoimhe</b>	9.00	38.00
17/06/2011Monmore	15:29	<b>Boher Princess</b>	9.00	14.50

Although none of the above selections won it would have made a serious dent in the starting bank if one of those had gone in, if you had followed the Lay Hounds service advice and layed any selection 8/1 ISP or under the Betfair Price lay odds would have been 47.50% higher on all bets by implementing the Betfair odds of not greater than 11.00 I managed to reduce this to 29.3% still high though. Anyway without further ado let's see what happened during the 56 day review here are the stats for my method of not greater than 11.00 to lay on Betfair.

#### Lay Hounds to Maximum Betfair Lay Odds of 11.00

#### **Selections 77 / 63 winning Lays = 81.82% Strike Rate**

Longest winning Run = 18 (Once), 9 (Once)
Longest Losing Run = 1 (14 times)
Average Lay Price of Selection = 7.33
Average SP of Selection = 5.67
Average Lay Price of Losers = 6.45
Average SP of Losing Lays = 5.04
Profit/Loss = minus 16.51 points
Return on Liability = minus 3.39%
Return On Investment = minus 21.44%

Although the strike rate was not bad it was not sufficient when you have an average lay price on your losing bets of 6.45, if it had obtained prices close to the industry one it might have broken even or made a point or two but we know this is not going to happen but once in a while but not on a regular basis, it should be noted that the results were been shown to the industry price on the webpage so could catch some people out. Moving on how did the profit and loss for Lay Hounds work out over the 8 weeks let's look at the graph below:



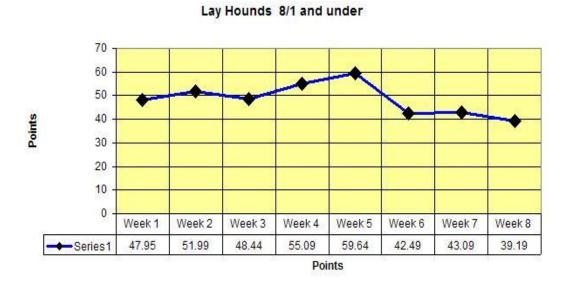
Not great, the highest profit it made was 6.79 points when it reached 56.79 points in Week 5 this was with a 50 point starting bank, after week 5 it was downhill if we had continued with the review we would have seen the line drop further down and see half of our starting bank missing. To be fair let's see what the stats show if you just layed any selection 8/1 or under:

#### Lay Hounds results to 8/1 or under

#### **Selections 83 / 69 winning Lays = 83.12% Strike Rate**

Longest winning Run = 19 (Once), 10 (Once)
Longest Losing Run = 1 (14 times)
Average Lay Price of Selection = 8.57
Average SP of Selection = 5.81
Average Lay Price of Losers = 6.45
Average SP of Losing Lays = 5.04
Profit/Loss = minus 10.81 points
Return on Liability = minus 1.72%
Return On Investment = minus 13.02%

Well as we can see there is a few changes from the previous approach namely a 5.70 points improvement in the profit and Loss column, better strike rate, ROI and ROL but to nullify this the average lay price increased by 1.23 points and even the SP increased another 0.77 points, so you could have reduced your losses by taking a chance on laying the high odds greyhounds mentioned earlier. Let's have a look at the graph for this one:



The lines are not quite so sharp at the highest point it almost reached a 10 points profit and now it lies just over 10 points down so the 6 additional winning bets helped things a little but the graph would look a lot more dramatic if one of the large odds obliged - would there be sufficient left in the kitty?.

#### Conclusion

First of all I would like to say that I received the e-mail selections well on time and not once was a day missed out even when there was no selections so well done to Betfan for that.

So how much does the service cost? Currently you can get at the time of writing this review a 50% discount for the first 28 days so it will cost you 25 pounds thereafter it is 50 pounds for 28 days. We had 19 non betting days this was due to no selections on a Sunday , plus several greyhounds not qualifying due to being outside the 8/1 maximum odds.

I was hoping to report that I had found a different sport we could make money on, but in the end the service did not deliver and there are issues with liquidity and wild variations in odds between the bookies and the <a href="Betfair">Betfair</a> Lays which you have to contend with.

So after 56 days the Lay Hounds service lost on both ways and even following results after the review there was no encouragement as the results were worse than the review period, so I am afraid it's a failed and jailed for this one.

Regards,

Review Manager David

[Click here to see Lay Hounds....]

Return to Contents/Index of this newsletter



## Message from Admin, Gordon

#### **IMPORTANT NEWS ABOUT A CURRENT REVIEW**

Hello everyone,

Normally I would not start shouting about something so soon, but I felt I had to make an exception in this case!

You see our reviewer Magnifique has been reviewing a service called Bonus Bagging, as you can guess from the title it is all about using the special offers from bookmakers etc to make some free money, and a lot of the time it is totally risk free!

Magnifique has recently posted week 3 of his review over on laytheodds.com, and I strongly urge you to take a look. Already his starting bank of £250.00 stands at £440.50, that's a profit of over £190.00, with practically no risk involved whatsoever!

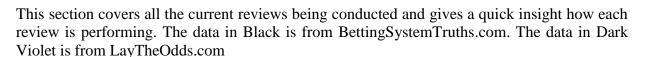
So why not take a look http://laytheodds.com/tag/bonus-bagging/

I don't think you will be disappointed! Good luck and best wishes,

Gordon

## **Current Reviews**

### Return to Contents/Index of this newsletter <



**Systems:** These are a set of rules that are used to make selection criteria. These rules are hard and fast without room for interpretation or discretion.

<u>Methods or Strategies:</u> These services are based upon loose rules or advices that are applied, with skill, by the user of the service.

<u>Tips:</u> You receive tips from the service provider of back or lay bets and you back the tips to the recommended stakes or to level stakes.

#### **2020 Cricket Trading**

Reviewer Sgt Aris Trad

Trading Method/Strategy

Nothing reported again this week

Up to day 20	This Week	Cumulat	ive
	P/L	2,500 point Start Bank	P/L
	0.00	1,993.70	-506.30

See the 2020 Cricket Trading Review pages here...
See the 2020 Cricket Trading Sales pages here...

#### **BackandLay**

Reviewer Gordon Back & Lay Tipping Service

No improvement for this service

Up to Day 34	This Week	Cumulat	ive
	P/L	1000 point Start Bank	P/L
	-69.35	192.40	-807.60

See the BackandLay Review pages here...
See the BackandLay Sales pages here...

#### **Backing Star Selection**

Reviewer RM Dave

**Backing Tipping Service** 

Up to day 84	This Week	Cumulat	ive
	P/L	100 point Start Bank	P/L
Plan C	0.00	159.95	59.95

<u>See the Backing Star Selection Review pages here...</u>
See the Backing Star Selection Sales pages here...

#### **Betfair Success Formula**

Reviewer Sgt Rich

Laying Method/Strategy

Review suspended until the start of the new football season

Up to day 63	This Week	Cumu	lative
	P/L	100 point Start Bank	P/L
	0.00	159.64	59.64

See the Betfair Success Formula Review pages here...
See the Betfair Success Formula Sales pages here...

#### **Betting Pro Trades**

Reviewer Insp. Stuart

**Trading Tips** 

Nothing reported this week

Up to day 7	This Week	Cumulative	
	P/L	£2,000 Start Bank	P/L
	0.00	1,925.75	-74.25

See the Betting Pro Trades Review pages here...
See the Betting Pro Trades Sales pages here...

#### **Betting Profits**

Reviewer Sgt Rich

**Backing System** 

Review suspended until the start of the new football season

Up to day 57	This Week	Cumulative	
	P/L	1000 point Start Bank	P/L
Soccer System	0.00	1,446.62	446.62

See the Betting Profits Review pages here...
See the Betting Profits Sales pages here...

#### **Bonus Bagging**

Reviewer Insp. Magnifique

Free Bet Alerts

Reviewed on LayThe Odds

Up to week 3	This Week	Cumulative	
	P/L	£250 Start Bank	P/L
	46.00	440.50	190.50

See the Bonus Baging Review pages here...
See the Bonus Bagging Sales pages here...

#### **Expected Profits**

Reviewer Insp. John Back & Lay Tipping Service

Reviewed on LayThe Odds

Up to day 7	This Week	Cumulat	ive
	P/L	100 point Start Bank	P/L
Main Back Bets	-24.63	75.37	-24.63
Main Lay Bets	5.24	105.24	5.24
Main E/W Bets	-12.00	88.00	-12.00
Main Naps	2.98	102.98	2.98
Greyhound Back	-5.52	94.48	-5.52
Greyhound Lay	18.10	118.10	18.10
Additional Bets	4.12	104.12	4.12
Totals	-11.71	688.29	-11.71

See the Expected Winners Review pages here...
See the expected Winners Sales pages here...

#### **Full Time Betting Income**

Reviewer Sgt Tony

Laying System

This service has gone into a loss now

Up to Day 33	This Week	Cumulative	
	P/L	200 point Start Bank	P/L
	-1.61	197.52	-2.48

See the Full Time Betting Income Review pages here...
See the Full Time Betting Income pages here...

#### **Laying Summer Profits**

Reviewer Sgt Tony

Laying System

A better week

Up to Day 34	This Week	Cumulative	
	P/L	£2000 Start Bank	P/L
	95.00	1,941.00	-59.00

See the Laying Summer Profits Review pages here...
See the Laying Summer Profits Sales pages here...

#### **Major League Profits**

Reviewer Insp. Lucien

**Backing Tips Service** 

Reviewed on LayThe Odds

Up to week 3	This Week	Cumulative	
	P/L	£20 Start Bank	P/L
	15.15	33.30	13.30

<u>See the Major League Profits Review pages here...</u> See the Major League Profits Sales pages here...

#### My Lucky 15

Reviewer Sgt Rob

**Backing Tipping Service** 

A profitable week, but a loss overall

Up to day 46	This Week	Cumulative			
	P/L	200 point Start Bank	P/L		
	55.52	136.52	-63.48		

See the My Lucky 15 Review pages here...
See the My Lucky 15 Sales pages here...

#### **Pro Betfair Trading**

Reviewer Insp. Rich

Trading Strategy/Method

Reviewed on LayThe Odds

Up to day 12	This Week	Cumulative		
	P/L	500 points Start Bank	P/L	
	-6.74	508.21	8.21	

See the Pro Betfair Trading Review pages here...
See the Pro Betfair Trading Sales pages here...

#### **Rate The Races**

Reviewer Sgt Lucian

Software Backing System

Strategies have changed mid-review! Strategy 1 seems to have disappeared!

Strategy 2 is stop at 1 point profit. There is a strategy 3 – but I'm not sure what it is

Up to day 63	This Week	Cumulative	
	P/L	100 point Start Bank	P/L
Strategy 1	0.00	27.96	-72.04
Strategy 2	26.31	122.03	22.03

See the Rate The Races Review pages here...
See the Rate The Races Sales pages here...

#### **Rebel Betting**

Reviewer Sgt Rich Automated Method/Strategy

Just one arb, basically this review is waiting for new football season

Up to day 19	This Week	Cumulative	
	P/L	2000 point Start Bank	P/L
	2.20	2,357.95	357.95

See the RebelBetting Review pages here...
See the RebelBetting Sales pages here...

#### **Sprint Lay Expert**

Reviewer Sgt Tony

Laying System

A loss this week, but still very profitable overall

Up to day 95	This Week	Cumulative	
	P/L	£1,000 Start Bank	P/L
	-181.00	1,920.00	920.00

See the Sprint Lay Expert Review pages here...
See the Sprint Lay Expert Sales pages here...

#### **Sprinter Lays**

Reviewer Insp. Lee

Lay Tipping Service

Reviewed on LayThe Odds

Up to day 30	This Week	Cumulative		
	P/L	75 points Start Bank	P/L	
	-4.76	68.52	-6.48	

See the Sprinter Lays Review pages here...
See the Sprinter Lays Sales pages here...

#### **The Betplan**

Reviewer Sgt Karl

**Backing Tipping Service** 

Up to Day 51	This Week	Cumulative	
	P/L	1000 point Start Bank	P/L
Staking Plan	122.00	647.89	-352.11

See The Betplan Review pages here...
See The Betplan Sales pages here...

#### **The Legacy & Saver System**

Reviewer Sgt Jon

Two Backing Systems

Two separate systems

Up to day 36	This Week	Cumulative	
	P/L	100 point Start Bank	P/L
	3.31	93.92	-6.08

See the Legacy and Saver Review pages here...
See the Legacy and Saver Sales pages here...

#### **The Low Lay**

Reviewer Sgt Rich

Laying Tipping Service

Recent small losses have all been recovered

Up to day 25	This Week	Cumulative		
	P/L	20 point Start Bank	P/L	
	2.99	28.63	8.63	

See the Low Lay Review pages here...
See the Low Lay Sales pages here...

#### **The Two Heads System**

Reviewer Insp. Karl

**Backing System** 

Reviewed on LayThe Odds

Up to day 56	This Week	Cumulative		
	P/L	400 points Start Bank	P/L	
	49.00	421.00	21.00	

<u>See The Two Heads System Review pages here...</u> See The Two Heads System Sales pages here...

#### **Tips for Betting**

Reviewer Insp. Tony

**Tennis Tipping Service** 

Reviewed on LayThe Odds

Up to day 15	This Week	Cumulative		
P/L		100 points Start Bank	P/L	
	-3.00	101.45	1.45	

<u>See the Tips for Betting Review pages here...</u> <u>See The Tips for Betting Sales pages here...</u>

#### **Turf Wars**

Reviewer Admin Gordon

**Backing Tipping Service** 

A profitable week again

You can get your FREE 5-day trial here....

Up to Day 70	This Week	Cumulative		
	P/L	100 point Start Bank	P/L	
Staking system	14.90	340.53	240.53	
Level Stakes	22.32	158.29	58.29	

See the Turf Wars Review pages here...
See the Turf Wars Sales pages here...

Return to Contents/Index of this newsletter <



## **League Table of Current Reviews**



#### Return to Contents/Index of this newsletter

The systems under review have different starting banks, different stakes and some systems have variable stakes. A reasonable way of comparing the performance of systems is to work out the profit (or loss) as a percentage of the starting bank. Obviously this table doesn't replace reading the reviews, because *profit as %age of bank* is not the only factor in judging a system. Nevertheless, I think it is a valid at-a-glance way of bringing the mass of data together.

I've colour coded the reviews that are the currently most successful, with the colour of their profitability graph to make them easier to spot. Some of the older or suspended reviews have been taken off to make the graph look clearer.

Sprint Lay Expert and Turf Wars are firmly lodged at the top. Bonus Bagging, from LayTheOdds has moved up higher into 3<sup>rd</sup> place.

System	Start	Total Profit	Profit as %age of	Position Last	Position This
Reviewed	Bank	/Loss	Bank	Week	Week
Turf Wars Staking System	100	240.53	240.53%	1	1
Sprint Lay Expert	1000	920.00	92.00%	2	2
Bonus Bagging	250	190.50	76.20%	5	3
Major League Profits	20	13.30	66.50%	17	4
Backing Star Plan C	100	59.95	59.95%	3	5
Betfair Success Formula	100	59.64	59.64%	4	6
Bettting Profits Soccer	1000	446.62	44.66%	6	7
The Low Lay	20	8.63	43.15%	7	8
Rate The Races Strategy 2	100	22.03	22.03%	14	9
RebelBetting	2000	357.95	17.90%	8	10
The Two Heads System	400	21.00	5.25%	15	11
Pro Betfair Trading	500	8.21	1.64%	10	12
Tips for Betting	100	1.45	1.45%	9	13
Full Time Betting Income	200	-2.48	-1.24%	11	14
Expected Profits	700	-11.71	-1.67%	N/A	15
Laying Summer Profits	2000	-59.00	-2.95%	16	16
Betting Pro Trades	2000	-74.25	-3.71%	13	17
The Legacy & Saver System	100	-6.08	-6.08%	18	18
Sprinter Lays	75	-6.48	-8.64%	12	19
2020 Cricket Trading	2500	-506.30	-20.25%	19	20
My Lucky 15	200	-63.48	-31.74%	23	21
The BetPlan Staking Plan	1000	-352.11	-35.21%	22	22
Rate The Races Strategy 1	100	-72.04	-72.04%	24	23
BackandLay	1000	-807.60	-80.76%	25	24



Return to Contents/Index of this newsletter

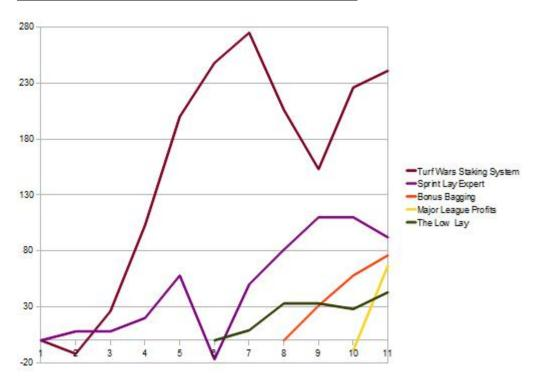
## **Profitability Graph**

Here is a graph of the profit being made by the front-runners as a percentage of their starting bank. This gives a week by week comparative view of their progress.

It gives a representation of the volatility or dependability of each system. Ideally we would want a graph that increased each week by roughly the same amount. If a system or tipping service could produce that, then we would really have a winning review!

With Turf Wars and Sprint Lay Expert in the lead, Bonus Bagging after three weeks, is doing very well. It is early days yet for Major League Profits, but the Low lay is starting to look consistent.

### Profit as a %age of starting bank



Return to Contents/Index of this newsletter



## **Bloggers Corner**



#### Return to Contents/Index of this newsletter

Admin, Gordon has requested suggestions from readers for Systems, Strategies and Tipping Services they would like to see reviewed. Just send the suggestions to me, at my usual address, <a href="mailto:rich@bettingsystemtruths.com">rich@bettingsystemtruths.com</a> and I'll pass them on to him.

Send your contributions to the Bloggers Corner by e-mail to me: rich@bettingsystemtruths.com

If you have something to say, don't forget you can become a "ranter" on our Online Betting Rant site. If you think you have what it takes we'd love to hear from you... <u>Apply to be a Ranter here</u>



Return to Contents/Index of this newsletter



## Next Week & Signing Off

This is Rich signing off. Remember to read the full blogger's review for anything that interests you at <a href="http://www.bettingsystemtruths.com/">http://www.bettingsystemtruths.com/</a>, and <a href="http://laytheodds.com">http://laytheodds.com</a> so that you can get a feel for how the service pans out on a day by day basis. Look out for the next BST newsletter in your e-mails on July 13<sup>th</sup>. Until then, here's to successful punting.

Regards Rich